3SPTechnologiesSource of Smart Solutions





Active Components Pump Laser Modules

Datasheet

Key Features

Up to 500mW Pop

Low Power Consumption

Extended operating temperature range (-5 °C to +75 °C)

Fiber Bragg Grating (FBG) on PMF

High wavelength and power stability Telcordia GR-468-CORE qualified RoHS compliant

Applications

High output power low noise EDFAs

Fiber Lasers

Scientific

Test

1999CMB

980 nm Cooled Pump Laser Module 550mW Kink-free with PM Fiber pig-tail


The 1999CMB is a new generation of 980 nm terrestrial pump modules powered by an in-house chip technology fully qualified, ensuring an outstanding level of performance and reliability.

Low Profile, 14-pin butterfly modules are available with an operating power up to 605mW kink free and provided with a single mode Polarization Maintaining Fiber (PMF) pigtail integrating a fiber bragg grating (FBG) to "lock" the wavelength.

They incorporate a thermoelectric cooler (TEC), a precision NTC thermistor and a back-facet monitoring photodiode.

The 1999CMB family has been designed to ensure high wavelength and power stability performance at low power with a 16.5dB dynamic range.

The module meets the Telcordia[™] GR-468-Core requirements for hermetic 980 nm pump modules.



For more Info

Please contact us at: Europe & Asia: +33 169 805 750 North America: +1 514 748 4848, Ext 4374 customerservice@3spgroup.com www.3sptechnologies.com

550mW Kink-free, FBG Stabilized, 980 nm Cooled Pump Laser Module with PMF pig-tail







ELECTRO-OPTICAL CHARACTERISTICS

The following parameters are specified BOL for a $T_{submount}$ = 25 °C, T_{case} = -5 °C to 75 °C, V_{BFM} = -5 V and -50 dB max back-reflection unless otherwise stated.

Parameters	Conditions	Symbol	Min	Тур	Max	Unit
PUMP LASER						
Threshold current (1)		I _{th}	-		50	mA
Nominal operating power		P _{nom}	200	-	500	mW
Kink free power (2)		P _{kink}	1.1 x P _{nom}	-	-	mW
Forward current (3)	$\begin{array}{l} P_{nom} = 200 \text{ mW} \\ P_{nom} = 250 \text{ mW} \\ P_{nom} = 300 \text{ mW} \\ P_{nom} = 350 \text{ mW} \\ P_{nom} = 400 \text{ mW} \\ P_{nom} = 450 \text{ mW} \\ P_{nom} = 500 \text{ mW} \end{array}$	I _{nom}	- - - - - -	- - - - -	370 450 520 580 680 740 870	mA
Forward voltage	@ 500 mW	V _{nom}	-		1.9	V
Center Wavelength		λ974	973	974	975	nm
Center wavelength		λ976	975	976	977	11111
Peak wavelength tolerance	@ T _{case} = T _{FBG} = 25 °C Power Range	$\Delta\lambda_{p}$	-	-	±1	nm
Wavelength tuning vs temperature (T _{FBG} = -5 to 75 °C)	Power Range	Δλρ / ΔΤ	-	-	0.02	nm / °C
Spectral width @ -3 dB	Power Range	Δλεωμμ	-	-	1.0	nm
Power range			15		P _{nom}	mW
Power in band (4)	P _{nom}	P _{band}	90	-	-	%
Optical power stability	Peak to peak, 1 Hz-50 kHz, 60 sec, 10mW≤P<15mW 15mW≤P≤P _{nom}	ΔΡ	-		0.2 0.1	dB
Power consumption, EOL	T _{case} = 75 °C, 1.1 P _{nom} = 500 mW		-	-	5.2	W
Polarization Extinction Ratio (5)	Tcase=25°C		13			dB
MONITOR DIODE						
Responsivity		I _{BFM} / P	0.5	-	10	μA / mW
Dark current	V _r = 5 V	IBFM_dark	-	-	100	nA
THERMO-ELECTRICAL COOLER						
TEC voltage (EOL)	T _{case} = 75 °C,	V _{TEC} , EOL	-	-	2.7	V
TEC current (EOL)	4.4.D 500W	ITEC, EOL	-	-	1.2	Α
TEC Power consumption	1.1 P _{nom} =500mW	PTEC, EOL	-	-	3.2	W
THERMISTOR		., .,				
Resistance	25 °C	R _{th}	9.5	-	10.5	kΩ
Constant		β	3600	_	4200	K

⁽¹⁾ I_{th} is the intersection point with the x-axis of a linear fit of the P(I) curve between 15 mW and 50 mW

3SP Technologies Datasheet www.3sptechnologies.com

⁽²⁾ A kink is detected when the local slope dP/dI is below S_{min} or above S_{max}. S_{min} is defined as 0.5xS_{avg} and S_{max} is defined as 1.5xS_{avg}

⁽³⁾ EOL forward current I(EOL)= 1.1x I(BOL)

⁽⁴⁾ P_{band} is defined as the power within the band λp ±1.5 nm vs the total output power

⁽⁵⁾ The intensity noise is sensitive to varying stress (by mechanical and temperature effects) introduced to the PM fiber. Measurement is performed at 25°C case temperature.

550mW Kink-free, FBG Stabilized, 980 nm Cooled **Pump Laser Module** with PMF pig-tail







ABSOLUTE MAXIMUM RATINGS

Exposing this device to stresses and conditions above those listed in this section could cause permanent damage and affect reliability. The device is not meant to operate outside the operational limits described in previous section at any length of time.

Parameter Conditions	Symbol	Min	Max	Unit
Storage temperature (2000 h)	T _{stg}	-40	85	°C
Operating temperature (T _{submount} = 25 °C)*	Top	-20	75	°C
Lead soldering temperature (10 s maximum)		-	280	°C
Storage Relative Humidity (Non Condensing)		5	95	%
Operating Relative humidity		5	85	%
LD forward drive current (10 s maximum)	I _{f_max}	-	1000	mA
LD reverse voltage	V _{r_max}	-	2.0	V
PD reverse voltage	V _{PD_max}	-	15	V
PD forward current	I _{PD_max}	-	10	mA
TEC voltage	V _{TEC_C_max}	-	4.2	V
TEC current	I _{TEC_C_max}	-	2.0	Α
ESD** LD damage	V _{ESD-LD}	-	1000	V
ESD** MPD damage	Vesd-mpd		500	V
Mounting torque		-	150	mN.m
Fiber bend radius		16	-	mm
Axial pull force (1x1 min)		-	5	N

FIBER PIGTAIL CHARACTERISTICS

Parameter	Note	Min	Тур	Max	Unit
Fiber type		SM98-PS-U25D-H or equivalent			
Coating diameter	(except along grating)	230	250	270	μm
FBG recoat diameter		-	-	400	μm
FBG position	Module to center of FBG	-	2	-	m
Loose tube buffer diameter		885	-	915	μm
Fiber proof test level		200	-	-	kpsi
Grating proof test level		150	-	-	kpsi
Pigtail termination	Bare fiber				
Polarization State	Aligned parallel to the slow axis				

 $^{^*}$ No cold start. TEC will be turned on first. ** Human Body model, C = 100 pF, R = 1.5 k $\!\Omega$

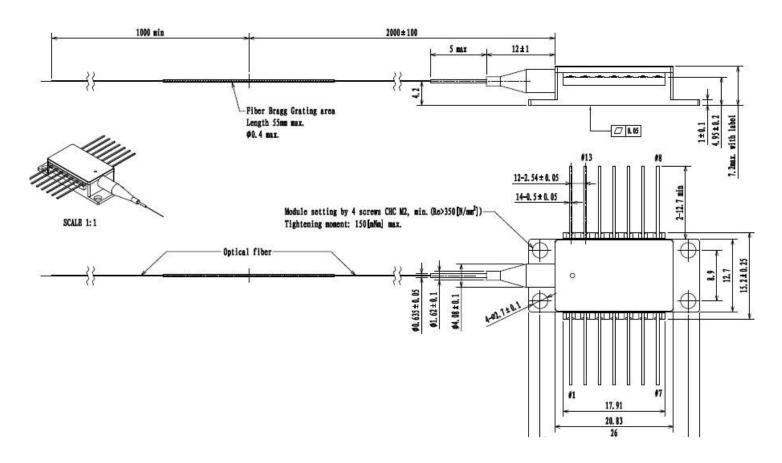
550mW Kink-free, FBG Stabilized, 980 nm Cooled Pump Laser Module with PMF pig-tail







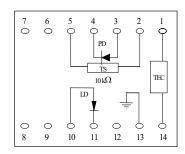
MECHANICAL DETAILS



Dimensions are in mm

PIN **ASSIGNEMENT**

	,		
N°	Description	N°	Description
1	TEC (+)	8	No connect
2	Thermistor	9	No connect
3	Monitor PD Anode	10	Laser Anode (+)
4	Monitor PD Cathode	11	Laser Cathode (-)
5	Thermistor	12	No connect
6	No connect	13	Ground
7	No connect	14	TEC (-)



Totally floating pin-out

550mW Kink-free, FBG Stabilized, 980 nm Cooled Pump Laser Module with PMF pig-tail







LASER SAFETY INFORMATION

This laser module emits invisible light. Take appropriate precautions to prevent undue exposure to naked eye when module is in operation. This product is classified Class 4 Laser Product according to IEC-60825-1.

HANDLING

This product is sensitive to electrostatic discharge and should not be handled except at a static free workstation. Take precautions to prevent ESD; use wrist straps, grounded work surfaces and recognized anti-static techniques when handling the pump laser module. Caution! Handle the module by its package only; never hold it by its pigtail. Care should be taken to avoid supply transient currents and voltages. Drive voltage above the maximum specified in absolute maximum rating section may cause permanent damage to the device.





APPLICATION NOTE

In order to prevent any mishandling, misuse, neglect or accident, it is highly recommended to read and follow the instructions detailed in the application note reference "3SPT_980nm Cooled 14_10 pin butterfly module & Raman pump_Application Note_RCLIMAAPN00000007" that can be downloaded from 3SP Technologies website: http://www.3sptechnologies.com

ORDERING INFORMATION

1999CMB PUMP PRODUCT FAMILY

PMF Pigtail	λ _p = 974.0 nm, T= 25 °C	λ _p = 976.0 nm, T= 25 °C		
Nominal Power	Part Number	Part Number		
200mW	3CN04002BA	3CN04003BA		
250mW	3CN04002BL	3CN04003BL		
300mW	3CN04002CA	3CN04003CA		
350mW	3CN04002CL	3CN04003CL		
400mW	3CN04002DA	3CN04003DA		
450mW	3CN04002DL	3CN04003DL		
500mW	3CN04002EA	3CN04003EA		

550mW Kink-free, FBG Stabilized, 980 nm Cooled Pump Laser Module with PMF pig-tail







CONTACT INFORMATION

Please contact us at:

Europe & Asia: +33 169 805 750

North America: +1 514 748 4848, Ext 4374

customerservice@3spgroup.com www.3sptechnologies.com

IMPORTANT NOTICE

Information in this document is typical and must be specifically confirmed in writing by your supplier before it becomes applicable to any order or contract.

Information is subject to change without notice.

©2024 3SP Technologies S.A.S.

